

ASIA

ADMINISTRATION CLUBS NF5 HEADQUARTER NF5 PERMANENTS VOLUNTEERS NF5 BANK ACCOUNT	TOTAL 7'562 78 (%) 274 766 95%
NFs BANK ACCOUNT	95%
NFs AUDIT CONTROL	90%

FACILITIES	Total 23'952
25M POOLS	6'223
50M POOLS	6'223
OTHER POOL SIZES	9'046
DIVING SRTUCTURE	258
HIGH PERFORMANCE	CENTRE 68

COACHES	Total 63'888	% NFS
		WITH
	El	DUCATION
	PRO	OGRAMME
SWIMMING	48'365	90%
OPEN WATER	1'622	36%
ARTISTIC SWIMMING	1'475	39%
WATER POLO	11'327	56%
DIVING	1'095	44%
HIGH DIVING	4	2%

OFFICIALS	Total 30'947	% NFS
	ED	UCATION
	PRO	GRAMME
SW OFFIACIALS	26'146	90%
OW OFFICIALS	1'387	44%
AS JUDGES	703	34%
WP REFEREES	1'568	56%
DV JUDGES	1'138	49%
HD IIIDGES	5	20/



NUMBER OF ATHLETES	
ELITE	4926
JUNIOR	40736
YOUTH&YUNGER	23116
MASTERS	97962
AMATEUR	94943



NUMBER OF ATHLETES	
ELITE	804
JUNIOR	1415
YOUTH&YUNGER	949
MASTERS	409
AMATEUR	1570



NUMBER OF ATHLETES	
ELITE	2
JUNIOR	8
YOUTH&YUNGER	9
MASTERS	C
AMATEUR	60




NUMBER OF ATHLETES	
ELITE	497
JUNIOR	1204
YOUTH&YUNGER	1503
MASTERS	4
AMATEUR	1352



NUMBER OF ATHLETES	
ELITE	729
JUNIOR	1295
YOUTH&YUNGER	1647
MASTERS	50828
AMATEUR	2684



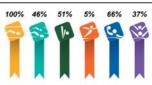
NUMBER OF ATHLETES	
ELITE	1354
JUNIOR	3106
YOUTH&YUNGER	4900
MASTERS	579
AMATEUR	3084







TOTAL (%) OF NFs ORGANISING NATIONAL COMPETITIONS





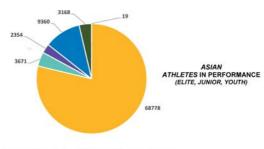
GENERAL SURVEY

Photo: ANTONIO BRONIC / REUTERS





NFs WITH HIGH PERFORMANCE	Total %
> PERFORMANCE PROGRAMME	56%
> COUNTRY SUPPORT FOR ATHLETES	64%
ANTIDOPING EDUCATION	68%





EUROPE

ADMINISTRATION	TOTAL
CLUBS	12'473
NFs HEADQUARTER	51
NFs PERMANENTS	969
VOLUNTEERS	5'334
NFS BANK ACCOUNT	98%
NFs AUDIT CONTROL	81%

FACILITIES	Total 28'282
25M POOLS	13'975
50MPOOLS	1'894
OTHER POOL SIZES	11'99
DIVING SRTUCTURE	414
HIGH PERFORMANCE	CENTRE 90

ATHLETES	Total	20'290'067
SWIMMING		17'722'344
OPEN WATER		2'118'306
ARTISTIC SWIMM	ING	102'251
WATER POLO		267'513
DIVING		49'497
HIGH DIVING		30'156

COACHES	Total 169'506	% NFS
		WITH
	EDU	JCATION
	PROC	GRAMME
SWIMMING	153'506	77%
OPEN WATER	1'952	23%
ARTISTIC SWIMMING	3'943	40%
WATER POLO	8'155	52%
DIVING	1'760	40%
HIGH DIVING	9	4%

OFFICIALS	lotal 42'443	% NF5
		WITH
	ED	UCATION
	PRC	GRAMME
SW OFFIACIALS	62'443	87%
OW OFFICIALS	6'351	44%
AS JUDGES	3'877	48%
WP REFEREES	19'113	64%
DV JUDGES	1'010	50%
HD JUDGES	30	10%



NUMBER OF ATHLETES	
ELITE	73633
JUNIOR	200877
YOUTH&YUNGER	223329
MASTERS	147947
AMATEUR	2503603



NUMBER OF ATHLETES	
ELITE	1067
JUNIOR	1938
YOUTH&YUNGER	3026
MASTERS	2027
AMATEUR	9539



30
76
34
30
30010




NUMBER OF ATHLETES	
ELITE	5197
JUNIOR	9310
YOUTH&YUNGER	8125
MASTERS	1899
AMATEUR	34840



NUMBER OF ATHLETES	
ELITE	2883
JUNIOR	3236
YOUTH&YUNGER	10866
MASTERS	148704
AMATEUR	19711



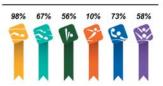
NUMBER OF ATHLETES	
ELITE	28293
JUNIOR	33031
YOUTH&YUNGER	27247
MASTERS	17710
AMATELIA	/1//02







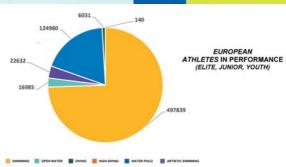
TOTAL (%) OF NFs ORGANISING NATIONAL COMPETITIONS







NFs WITH HIGH PERFORMANCE	Total %
> PERFORMANCE PROGRAMME	81%
> COUNTRY SUPPORT FOR ATHLETES	81%
> ANTIDOPING EDUCATION	87%





OCEANIA

ADMINISTRATION	TOTAL
CLUBS	1'194
	1 194
NFs HEADQUARTER	6
NFs PERMANENTS	96
VOLUNTEERS	4'460
NFs BANK ACCOUNT	93%
NFs AUDIT CONTROL	47%

 FACILITIES
 Total 2'569

 25M POOLS
 958

 50MPOOLS
 1'007

 OTHER POOL SIZES
 56

 DIVING SRTUCTURE
 56

 HIGH PERFORMANCE CENTRE
 13

ATHLETES Total 5'463'255
SWIMMING 5'208'050
OPEN WATER 209'021
ARTISTIC SWIMMING 610
WATER POLO 44'381
DIVING 1'193
HIGH DIVING 0

COACHES Total 3'235 % NFS **SWIMMING** 20'559 54% **OPEN WATER** 63 47% ARTISTIC SWIMMING 76 14% WATER POLO 7% 767 7% DIVING 28 HIGH DIVING 0%

OFFICIALS Total 6'294 % NFS WITH SW OFFIACIALS 4'901 60% **OW OFFICIALS** 1'266 40% AS JUDGES 84 14% WP REFEREES 2 0% **DV JUDGES** 41 0%

HD JUDGES



NUMBER OF ATHLETES	
ELITE	6227
JUNIOR	57162
YOUTH&YUNGER	57280
MASTERS	6878
AMATEUR	28840



NUMBER OF ATHLETES ELITE JUNIOR YOUTH&YUNGER MASTERS AMATEUR	10 32 741 30 0
	0



NUMBER OF ATHLETES

ELITE 0
JUNIOR 0
YOUTHAYUNGER 0
MASTERS 0
AMATEUR 0



NUMBER OF ATHLETES

 ELITE
 49

 JUNIOR
 33

 YOUTH&YUNGER
 310

 MASTERS
 18

 AMATEUR
 100



NUMBER OF ATHLETES

ELITE 374
JUNIOR 434
YOUTH&YUNGER 589
MASTERS 2847
AMATEUR 103



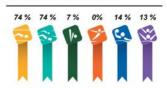
NUMBER OF ATHLETES

JUNIOR 17217
YOUTH&YUNGER 11910
MASTERS 3454
AMATEUR 7195





TOTAL (%) OF NFs ORGANISING NATIONAL COMPETITIONS





0

0%





NFs WITH HIGH PERFORMANCE	Total %	
> PERFORMANCE PROGRAMME	34 %	
> COUNTRY SUPPORT FOR ATHLETES	27 %	
> ANTIDOPING EDUCATION	40 %	

