# Almost 35 million aquatic athletes!

audit

FINA conducted and concluded a gigantic survey to assess the state of aquatics around the world. Based on the data supplied by the national federations, some significant findings have been presented. Perhaps the most wonderful statistic is the number of registered aquatic athletes in the world - almost 35 million. They can swim in more than 90,000 pools - besides the natural waters of course.

The 2019 FINA General Survey aimed to gaather data in order to monitor, explain and examine the structure and functioning of each NF. Thanks to the previous General Survey in 2017, it was possible to have an overview of the 207 federations affiliated at that time, when 167 national federations participated. In this version FINA asked its 209 national member federations with a higher rate of response (198 NFs) and more accurate detail in their answers.

To guarantee a continuous progress and development of the six aquatic disciplines, it was essential to review and create a new version in order to be updated about the evolution of the sport and our member federations.

The FINA General Survey of NFs was undertaken by the FINA Development Department. It reviewed the 2017 questionnaire to identify which topics were the most important to revisit and compare with the picture in 2019 and which areas required further refinement and potentially new areas of questioning.

The new survey was launched on April 1, 2019, and closed on July 29. It was conducted on Google Forms and was provided on a Word Document if necessary. The expectation was 100% participation, and the continental associations participated in approaching the federations which did not answer by the survey submission deadline. This report contains the answers of 198 national member federations.

- The survey covered a range of topics:
  General information of NFs: including general information, number of clubs active in the country, number of permanent administration staff and volunteers, if they have a bank account and if they use an external control
- Members and participants: including World Championship and Olympic Games athletes' participation, number of athletes per category, number of coaches in the country and if they have an education programme, officials and judges for all aquatic disciplines
- Facilities: Including pools of 25 metres, 50 metres, other-size pools and specific structures for diving.
- The NF's performance programme: including if athletes have a performance programme and support, if they have additional technical staff; if the

NF provides anti-doping education and organises national competitions. As for the findings, it is great news

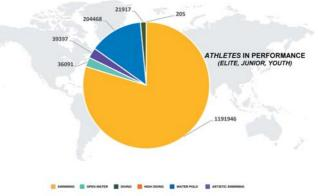
As for the findings, it is great news that the total number of aquatic athletes is nearing 35 million, among them 106,000 identified as elite swimmers and almost 35,000 elite water polo players.

There are more than 91,000 facilities worldwide, including 12,271 50m pools, 25,164 25m pools and 52,862 pools of other sizes.

According to the national federations, 288,496 coaches work in the six disciplines, while at the various competitions almost 160,000 officials oversee the action.

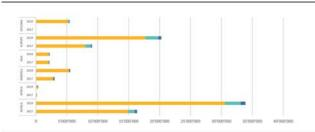
In almost all categories we can see a fine rise in numbers compared with 2017, which brilliantly mirrors the growing popularity of aquatics and the outstanding efforts of the national federations. ■






#### SWIRRING OPEN WATER DOVING HIGH DIVING WATER POLO ARTISTIC SHIMMING

#### NUMBER OF ATHLETES / 2017 vs 2019

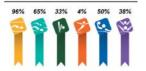


#### NUMBER OF COACHES / 2017 vs 2019





#### TOTAL (%) OF NFs ORGANISING NATIONAL COMPETITIONS





NFs WITH HIGH PERFORMANCE	Total %
> PERFORMANCE PROGRAMME	53%
> COUNTRY SUPPORT FOR ATHLETES	57%
> ANTIDOPING EDUCATION	62%



#### 198 NATIONAL FEDERATIONS PARTICIPATED IN THE SURVEY

ADMINISTRATION CLUBS NFS HEADQUARTER NFS PERMANENTS STAFF VOLUNTEERS NFS BANK ACCOUNT NFS AUDIT CONTROL	TOTAL 39'474 76(%) 77(%) 54'363 96% 78%
---	---

FACILITIES	Total 91'245
25M POOLS	25'164
50MPOOLS	12'271
OTHER POOL SIZES	52'862
DIVING SRTUCTURE	948
HIGH PERFORMANCE	CENTRE211

ATHLETES	Total 34'186'755
SWIMMING	30'882'984
OPEN WATER	2'582'675
ARTISTIC SWIMMI	NG 134'789
WATER POLO	478'791
DIVING	77'101
HIGH DIVING	30'415

COACHES

DV JUDGES

**HD JUDGES** 

	E	DUCATION
	PRO	OGRAMME
SWIMMING	232'690	73%
OPEN WATER	5'158	29%
ARTISTIC SWIMMING	7'664	25%
WATER POLO	24'482	38%
DIVING	4'476	24%
HIGH DIVING	26	3%
OFFICIALS	Total 159'936	% NFS
		WITH
		DUCATION
		OGRAMME
SW OFFIACIALS	102'918	73%
OW OFFICIALS	10'503	38%
AS JUDGES	5'580	29%
WP REFEREES	22'960	38%

Total 288'496 % NFS

3'071

39



28%

4%



#### **AFRICA**

ADMINISTRATION	TOTAL
CLUBS	1'631
NFs HEADQUARTER	72(%)
NFs PERMANENTS	118
VOLUNTEERS	5'410
VOLUNTEERS	5'410
NFs BANK ACCOUNT	96%
NFs AUDIT CONTROL	70%

 FACILITIES
 Total 1729

 25M POOLS
 978

 50MPOOLS
 172

 OTHER POOL SIZES
 526

 DIVING SRTUCTURE
 53

 HIGH PERFORMANCE CENTRE
 9

 ATHLETES
 Total 352'277

 SWIMMING
 270'069

 OPEN WATER
 46'309

 ARTISTIC SWIMMING
 2'392

 WATER POLO
 30'764

 DIVING
 2'672

 HIGH DIVING
 71

**COACHES** Total 9'806 % NFS **SWIMMING** 7'959 68% OPEN WATER 650 22% ARTISTIC SWIMMING 255 2% WATER POLO 762 26% 2% DIVING 176 HIGH DIVING 0% 4

**OFFICIALS** Total 42'202 WITH SW OFFIACIALS 7'605 61% **OW OFFICIALS** 1'004 28% AS JUDGES 97 4% WP REFEREES 874 15% **DV JUDGES** 536 2%



NUMBER OF ATHLETES	
ELITE	1773
JUNIOR	39890
YOUTH&YUNGER	35329
MASTERS	2799
AMATEUR	123425



NUMBER OF ATHLETES	
ELITE	43
JUNIOR	1030
YOUTH&YUNGER	544
MASTERS	7
AMATEUR	664



# NUMBER OF ATHLETES ELITE 0 JUNIOR 0 YOUTH&YUNGER 8 MASTERS 8 AMATEUR 32



NUMBER OF ATHLETES	
ELITE	46
JUNIOR	1037
YOUTH&YUNGER	552
MASTERS	2
AMATEUR	575



NUMBER OF ATHLETES	
ELITE	480
JUNIOR	3063
YOUTH&YUNGER	2520
MASTERS	1029
AMATEUR	5625



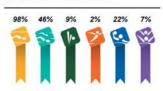
NUMBER OF ATHLETES	
ELITE	513
JUNIOR	10712
YOUTH&YUNGER	8267
MASTERS	259
AMATEUR	4323

Africa's development is mirrored by the numbers and the continent's growing participation at the major FINA events (pictured: Nonhlanhla Thole of Zambia at the 2019 World Champianships)





### TOTAL (%) OF NFs ORGANISING NATIONAL COMPETITIONS





0

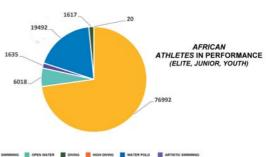
0%

**HD JUDGES** 





NFs WITH HIGH PERFORMANCE	Total %
> PERFORMANCE PROGRAMME	35%
> COUNTRY SUPPORT FOR ATHLETES	31%
> ANTIDOPING EDUCATION	54%





# **AMERICAS**

ADMINISTRATION CLUBS NFs HEADQUARTER NFs PERMANENTS VOLUNTEERS NFs BANK ACCOUNT NFs AUDIT CONTROL	TOTAL 16'614 60 (%) 221 38'387 93% 74%
---	--

FACILITIES	Total 34'713
25M POOLS	3'030
50MPOOLS	1'232
OTHER POOL SIZES	30'284
DIVING SRTUCTURE	167
HIGH PERFORMANCE	ECENTRE 31

ATHLETES	Total 5'531'415
SWIMMING	5'321'639
OPEN WATER	57'455
ARTISTIC SWIMMI	NG 21'115
WATER POLO	114'438
DIVING	16'689
HIGH DIVING	79

COACHES	Total 42'202	% NFS
		WITH
		DUCATION
		OGRAMME
SWIMMING	20'559	57%
OPEN WATER	14'881	29%
ARTISTIC SWIMMING	1'915	19%
WATER POLO	3'421	22%
DIVING	1'417	15%
HIGH DIVING	9	2%

OFFICIALS	Total 19'705	% NFS
		WITH
	E	DUCATION
	PRO	<b>OGRAMME</b>
SW OFFIACIALS	16'523	60%
OW OFFICIALS	660	33%
AS JUDGES	819	31%
WP REFEREES	1'353	26%
DV JUDGES	346	17%
HD JUDGES	4	17%



NUMBER OF ATHLETES	
ELITE	20107
JUNIOR	44355
YOUTH&YUNGER	363206
MASTERS	86764
AMATEUR	85777



NUMBER OF ATHLETES	
ELITE	437
JUNIOR	8822
YOUTH&YUNGER	1059
MASTERS	209
AMATEUR	3932



NUMBER OF ATHLETES	
ELITE	20
JUNIOR	2
YOUTH&YUNGER	4
MASTERS	3
AMATEUR	50




NUMBER OF ATHLETES	
ELITE	496
JUNIOR	1206
YOUTH&YUNGER	9932
MASTERS	1623
AMATEUR	6371



NUMBER OF ATHLETES	
ELITE	923
JUNIOR	2593
YOUTH&YUNGER	4459
MASTERS	18758
AMATEUR	2394



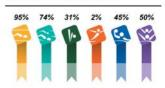
NUMBER OF ATHLETES	
ELITE	3029
JUNIOR	9784
YOUTH&YUNGER	7736
MASTERS	5945
ANANTELID	2/10/10







# TOTAL (%) OF NFs ORGANISING NATIONAL COMPETITIONS







NFs WITH HIGH PERFORMANCE	Total %
> PERFORMANCE PROGRAMME	43%
> COUNTRY SUPPORT FOR ATHLETES	57%
> ANTIDOPING EDUCATION	38%

